

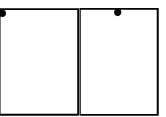
Name	Date
1 401110	σαιο

Draw 5 triangles in a row. Draw another 5 triangles in a row under them. How many triangles did you draw? Write the number.

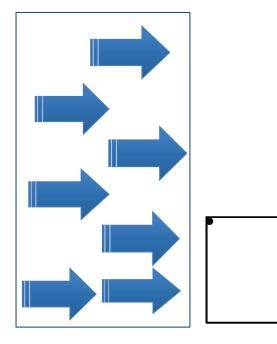


Write how many.





Write how many.

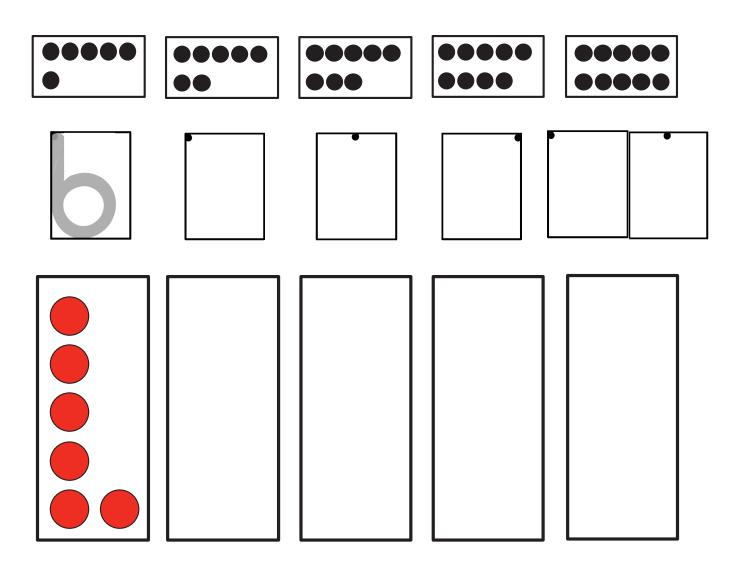


Name Date Draw more to make 10.	
Draw more o o to make 10.	
0 0	

Vame		Date	
Make up a story with your story	y about 10 things in . Be ready to share	your house. Draw a pictur your story at school.	e to go

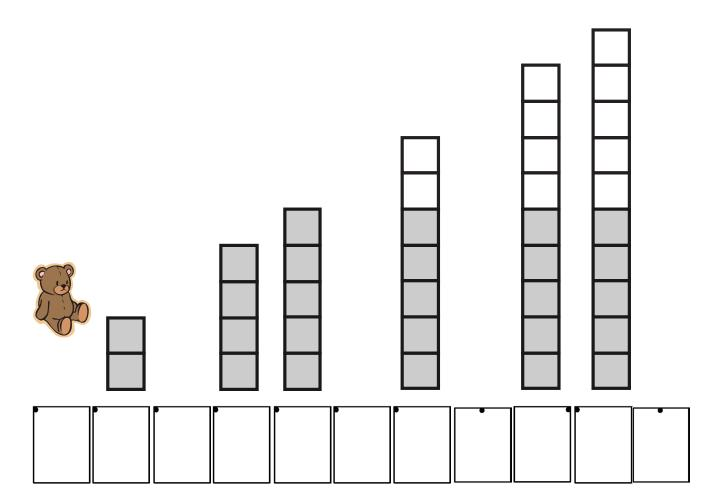


Count the dots. Write how many. Draw the same number of dots below, but going up and down instead of across. The number 6 has been done for you.



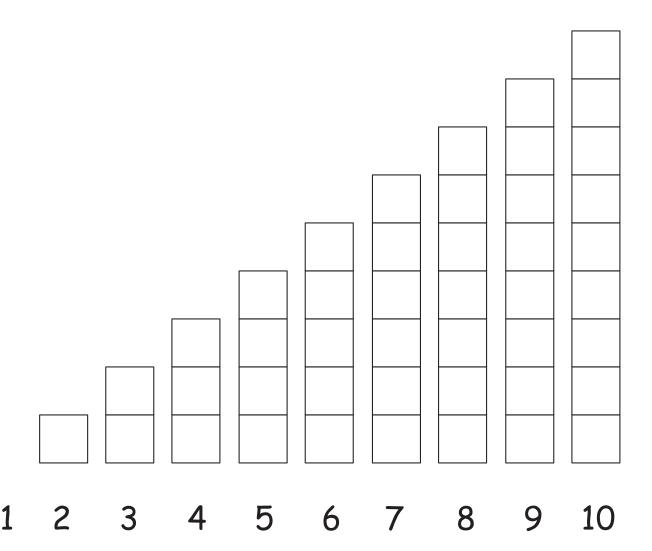
Draw the missing stairs. Write the numbers below each step.





Ask someone to help you write about what you think baby bear will do now that you have helped him to get home. Use the back of this paper.

Draw 1 more cube on each stair so the cubes match the number. Say as you draw, "1. One more is two. 2. One more is three."





ame _	e					Date			
ount al meone	all the squares in each tower, and write how many. Share with ne what you notice!							re with	
		•							
0									



Lesson 35: